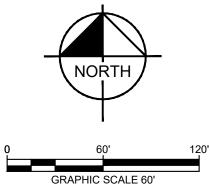
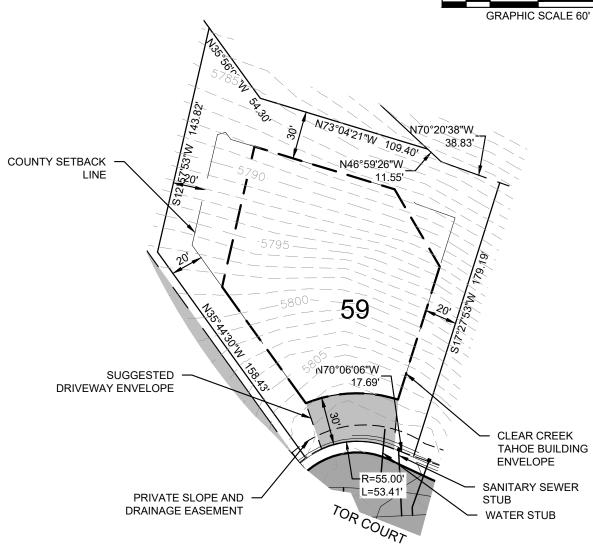
EASEMENTS, SETBACKS, AND BUILDING **ENVELOPE ARE PRELIMINARY AND** SUBJECT TO CHANGE WITH FINAL DESIGN.





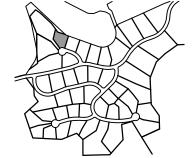
Golf Lodge Lot

LOT AREA: 33,184 SF (0.76 AC) BUILDING ENVELOPE AREA: 15,021 (0.34 AC)

Lot 59

Clear Creek at Tahoe Douglas County, Nevada





**KEY MAP** 





PLOTTED BY DWG NAME LAST SAVED