HOMESITE 41





LOT LINE

BUILDING ENVELOPE

Building Envelope: 19,515 Sq. Ft.

SUGGESTED

THIS LOT SUBJECT TO HILL SID

DRIVEWAY LOCATIONS

SLOPE CONSTRAINTS (+25%)

EASEMENTS, SETBACKS, AND BUILDING ENVELOPE ARE PRELIMINARY AND SUBJECT TO CHANGE WITH FINAL

THIS LOT SUBJECT TO HILLSIDE GRADING REQUIREMENTS PER DOUGLAS COUNTY

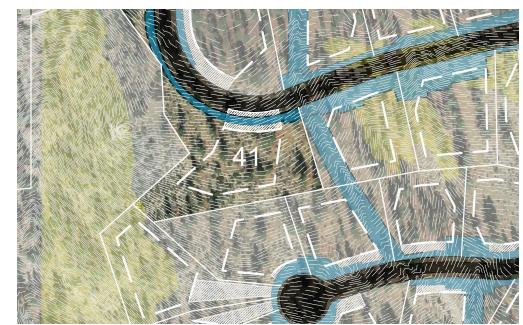
Lot Size: 1.63 Acres

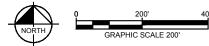
CODE SECTION 20.690.030 (K).

DESIGN.

DRAINAGE EASEMENTS


USGS RESTRICTED USE AREA







5370 Kietzke Lane Suite 100 Reno, Nevada 89511 775-200-1967







GRAPHIC SCALE 60'